


2015 CLAIMS SURVEY OF
ARIZONA HEALTH CARE COST
CONTAINMENT SYSTEM PROVIDERS
SURVEY RESULTS





CONTENTS

Survey Overview	5
Survey Questions	6
Summary	7
Findings	8
Survey Questions	8
Survey Comments	9
Outcome	9
How Health Plans Compare	10
Graph 1	10
How Health Plans Compare	12
Graph 2	12
How Health Plans Compare	14
Graph 3	14
How Health Plans Compare	16
Graph 4	16
How Health Plans Compare	18
Graph 5	18
Health Plan Specific Results	20
Bridgeway Health Solutions Results by Survey Question	20
Bridgeway Health Solutions	21
Results by Survey Question Continued	21
Care1st Health Plan, Arizona	22
Results by Survey Question	22
Care1st Health Plan, Arizona	23
Results by Survey Question Continued	23
Health Choice Arizona	24
Results by Survey Question	24
Health Choice Arizona	
Results by Survey Question Continued	25
Health Net Access, Inc.	



2015 Survey of AHCCCS Providers Survey Results

Results by Survey Question	26
Health Net Access, Inc.	27
Results by Survey Question Continued	27
Maricopa Health Plan	28
Results by Survey Question	28
Maricopa Health Plan	29
Results by Survey Question Continued	29
Mercy Care Plan	30
Results by Survey Question	30
Acute Care	30
Mercy Care Plan	31
Results by Survey Question Continued	31
Mercy Care Plan	32
Results by Survey Question	32
ALTCS EPD	32
Mercy Care Plan	33
Results by Survey Question Continued	33
Phoenix Health Plan	34
Results by Survey Question	34
Phoenix Health Plan	35
Results by Survey Question Continued	35
University Family Care	36
Results by Survey Question	36
University Family Care	37
Results by Survey Question Continued	37
UnitedHealth Care Community Plan	38
Results by Survey Question	38
Acute Care	38
UnitedHealth Care Community Plan	39
Results by Survey Question Continued	39
UnitedHealth Care Community Plan	40
Results by Survey Question Continued	40
UnitedHealth Care Community Plan	41



2015 Survey of AHCCCS Providers Survey Results

Results by Survey Question Continued	41
CRS	41
ALTCS EPD	
UnitedHealth Care Community Plan	42
Results by Survey Question Continued	42
UnitedHealth Care Community Plan	43
Results by Survey Question Continued	43

The survey was sponsored by AHCCCS, Arizona's Medicaid program, Division of Health Care Management, Operations Unit.



Survey Overview

The Arizona Health Care Cost Containment System (AHCCCS) mission and vision are to reach across Arizona to provide comprehensive quality healthcare to those in need while shaping tomorrow's managed health care from today's experience, quality and innovation. AHCCCS is dedicated to continuously improving the efficiency and effectiveness of its programs while supporting member choice in the delivery of the highest quality care to its customers.

AHCCCS expects its contracted health plans to implement program innovation and best practices; continuously develop mechanisms to reduce administrative cost and improve program efficiency and provide added value to the program. Health plans are expected to add value to the program by meeting several AHCCCS values, including recognizing that health care providers are an essential partner in the delivery of health care services, and operating the health plan in a manner that is efficient and effective for health care providers as well as the health plan.

As a part of its ongoing monitoring activities of Acute Care, Children's Rehabilitative Services (CRS), and the Elderly and Physical Disability Program for members of the Arizona Long Term Care System (ALTCS EPD) health plans, AHCCCS conducted a provider survey in September 2015. The purpose of the survey was to gather feedback from AHCCCS providers contracted with the health plans regarding provider satisfaction with health plans' claims processing and payment, and customer service. AHCCCS appreciates providers taking the time to participate in the survey and offering their valuable feedback

The survey was developed using web-based provider of survey solutions, *Survey Monkey*. The survey was made accessible for provider participation via the AHCCCS public website. On September 14, 2015 AHCCCS notified 5628 health plan contracted providers of the survey via email notification. Additionally, throughout the month of September 2015, health plans sent notification of the survey via BlastFax to their contracted provider network. The survey remained available on the AHCCCS website until October 25, 2015. At that time, the survey link was disabled and resulting data was collected for review by AHCCCS.

Survey responses allow for comparison between health plans and are provided to individual health plans to guide quality improvement activities and will be used by AHCCCS to support ongoing monitoring and quality improvement processes.

This report summarizes the results of the survey specific to the following AHCCCS contracted managed care health plans. Additionally, this report includes a comparison of the results from the AHCCCS 2015 and AHCCCS 2014 Provider Survey results.

- Bridgeway Health Solutions
- Care1st Health Plan, Arizona Inc.
- Health Choice Arizona
- Health Net Access, Inc.
- Maricopa Health Plan
- VHS Phoenix Health Plan
- Southwest Catholic Health Network Corporation dba Mercy Care Plan Affiliate (Acute Care and ALTCS EPD)
- University of Arizona Health Plans, University Family Care
- UnitedHealthcare Community Plan EPD (Acute Care, CRS, and ALTCS EPD)



Survey Questions

The following questions were asked to obtain information about the type of provider completing the survey:

- 1. Enter your Provider Type
- 2. Are you contracted with [HEALTH PLAN]? YES or NO

A 'NO' selection moves the survey participant to the next health plan name.

Health Plans
Bridgeway Health Solutions of Arizona
Care1st Health Plan, Arizona
Health Choice Arizona
Health Net of Arizona
Maricopa Health Plan
Mercy Care Plan - Acute
Mercy Care Plan - ALTCS
Phoenix Health Plan
UnitedHealthcare Community Plan - Acute
UnitedHealthcare Community Plan - ALTCS
UnitedHealthcare Community Plan - CRS
University Family Care

The following questions were asked specifically to address claims processing, resolutions of claims issues and Provider and Claims Customer Service performance. If an individual tries to skip the question the following error message displays: This question requires an answer.

- How satisfied are you with this Health Plan's processing of your initial claims?
- How satisfied are you with this Health Plan's resolution of your claims issues?
- How satisfied are you with this Health Plan's timeliness of resolution of your claims issues?
- How satisfied are you with this Health Plan's Claims Customer Service Department?
- How satisfied are you with this Health Plan's Provider Services Staff?
- Comments

The Rating options available for each of the above questions were:

- Very Satisfied
- Dissatisfied
- Satisfied
- Very Dissatisfied



Summary

Survey responses represented various provider types including, but not limited to physician, hospital, emergency room, behavioral health, home health, nursing facility, assisted living, obstetrics, and physical, speech, and occupational therapy. Across all health plans 564 unique providers participated in the survey. The 564 providers only responded to survey questions specific to health plans with which they contract. Therefore, not all 564 unique providers responded to each health plan's survey. The following table shows the number of contracted survey respondents who completed the survey, by each health plan.

Health Plan	# of Contracted Survey Respondents who Completed the Survey
Bridgeway Health Solutions of Arizona	241
Care1st Health Plan, Arizona	244
Health Choice Arizona	251
Health Net of Arizona	289
Maricopa Health Plan	165
Mercy Care Plan - Acute	243
Mercy Care Plan - ALTCS	220
Phoenix Health Plan	216
UnitedHealthcare Community Plan - Acute	324
UnitedHealthcare Community Plan - ALTCS	286
UnitedHealthcare Community Plan - CRS	198
University Family Care	200



Findings

Survey Questions

Results of the survey vary by health plan. In all focus areas, the survey results indicate opportunities for improvement by all health plans and overall:

- Generally providers expressed the most satisfaction with health plan performance with processing of initial claims, Claims Customer Service, and Provider Services Staff.
- Generally providers expressed the most dissatisfaction with health plan performance with resolution of claims issues and timeliness of resolution of claims issues.

The results for each survey question are provided in the following graphs and are summarized below.

Graph 1:

Survey Question: How satisfied are you with this Health Plan's processing of your initial claims?

- o 2015 Results: The range of satisfaction across all health plans is 60.6% to 82.8%.
- o 2014 Results: The range of satisfaction across all health plans was 59.1% to 87.4%.

Graph 2:

Survey Question: How satisfied are you with this Health Plan's resolution of your claims issues?

- o 2015 Results: The range of satisfaction across all health plans is 51.4% to 82.8%.
- o 2014 Results: The range of satisfaction across all health plans was 52.9% to 84.0%.

AHCCCS recognizes resolution of claims issues as an opportunity for improvement for health plans.

Graph 3:

Survey Question: How satisfied are you with this Health Plan's timeliness of resolution of your claims issues?

- o 2015 Results: The range of satisfaction across all health plans is 47.5% to 78.0%.
- o 2014 Results: The range of satisfaction across all health plans is 50.1% to 79.8%.

AHCCCS recognizes timeliness of resolution of claims issues as an opportunity for improvement for health plans.





Findings Continued

Survey Questions

Graph 4:

Survey Question: How satisfied are you with this Health Plan's Claims Customer Service Department?

2015 Results: The range of satisfaction across all health plans is 59.0% to 84.0%.
2014 Results: The range of satisfaction across all health plans is 59.4% to 86.9%.

Graph 5:

Survey Question: How satisfied are you with this Health Plan's Provider Services Staff?

o 2015 Results: The range of satisfaction across all health plans is 62.1% to 83.1%.

o 2014 Results: The range of satisfaction across all health plans is 60.6% to 89.1%.

Survey Comments

The survey allowed respondents to submit comments which AHCCCS collected and categorized as *satisfied* or *dissatisfied*. Comments which did not apply to the survey or the health plan were not considered. AHCCCS recognizes that dissatisfied respondents may be more likely to comment than satisfied individuals. However, of the 1187 comments received across all health plans, AHCCCS identified that 28.76% of all submitted comments indicated provider satisfaction in comparison to the 18.3% in the 2014 survey. Of the 71.24% of dissatisfied comments received in the 2015 survey, responses indicate a desire for health plan improvement in the efficiency and processes for resolution of claims issues, particularly related to timeliness of resolution and subsequent payment.

Outcome

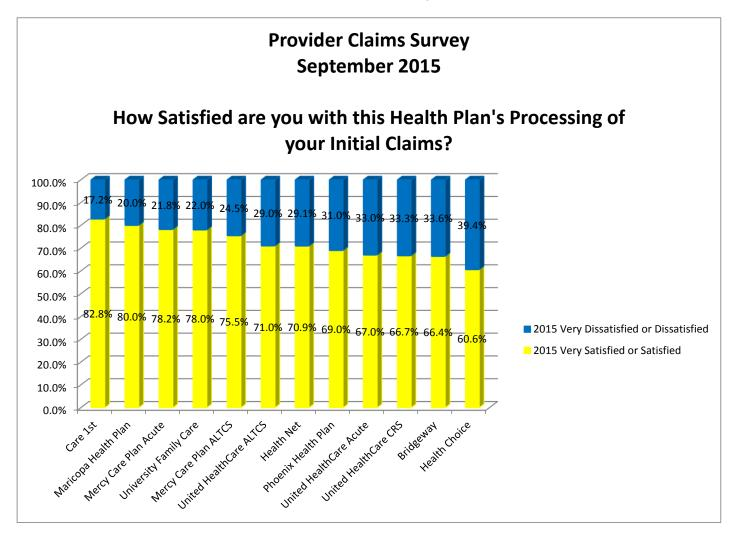
AHCCCS recognizes the need for improvements regarding health plans' claim processes and expects health plans to strive to enhance processes that result in increased provider satisfaction. AHCCCS will continue to work with the health plans to implement strategies to improve overall efficiency and customer service experience for providers.



How Health Plans Compare

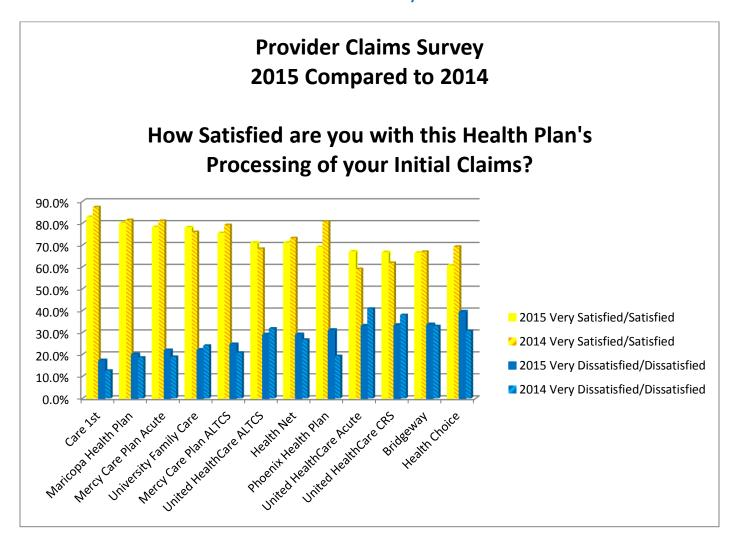
Graph 1

2015 Provider Claims Survey Results





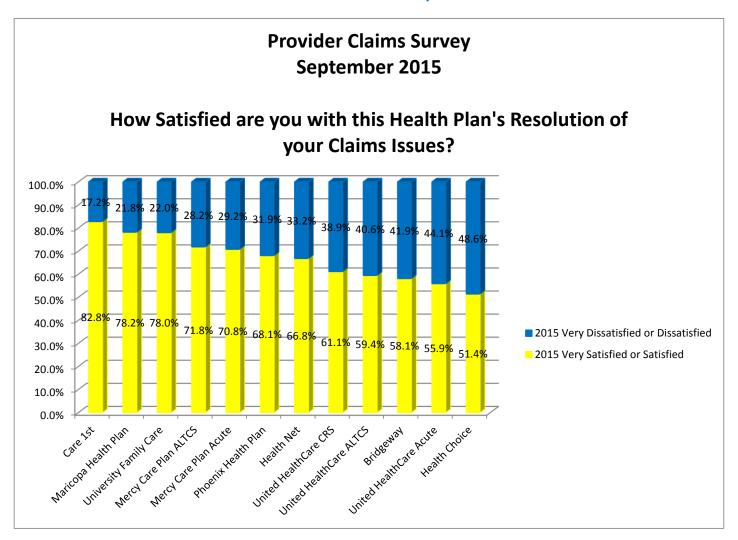
2015 Compared to 2014 Provider Claims Survey Results





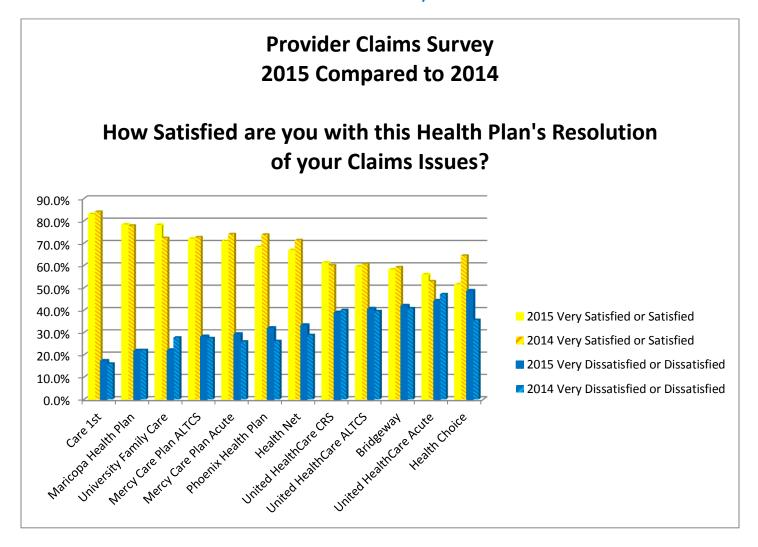
How Health Plans Compare Graph 2

2015 Provider Claims Survey Results





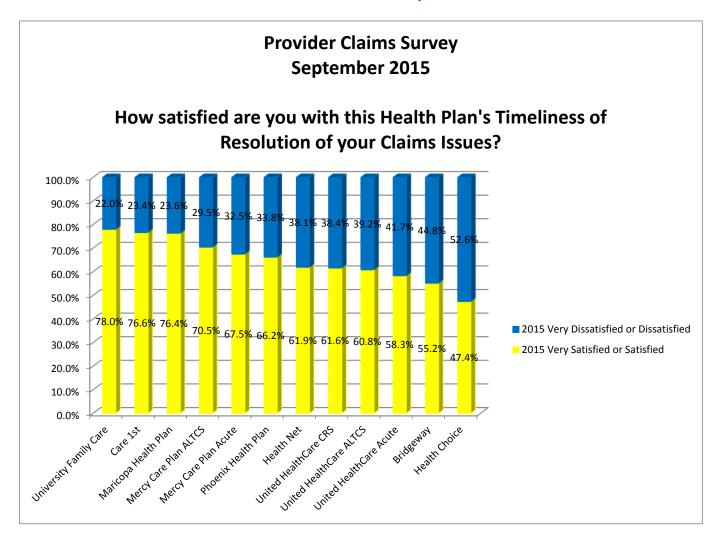
2015 Compared to 2014 Provider Claims Survey Results





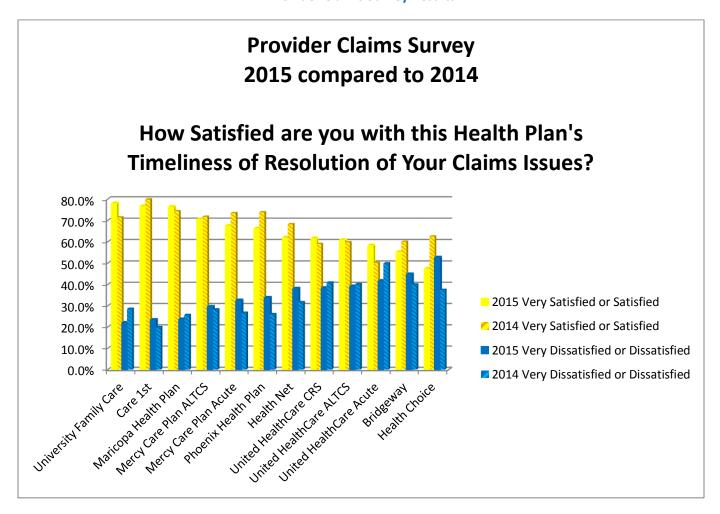
How Health Plans Compare Graph 3

2015 Provider Claims Survey Results





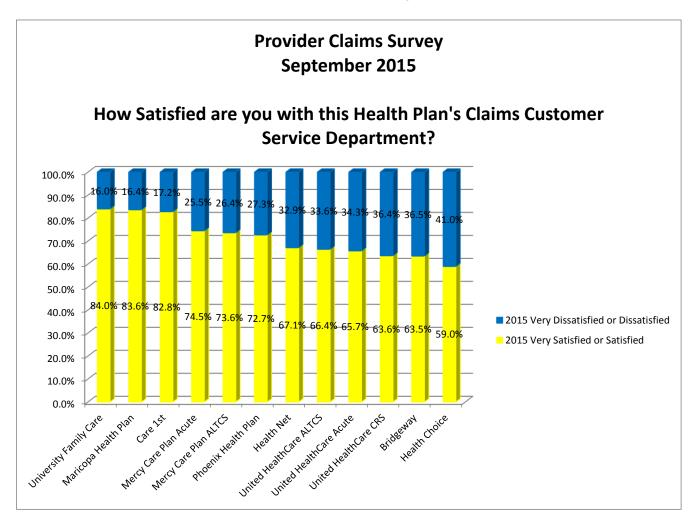
2015 Compared to 2014 Provider Claims Survey Results





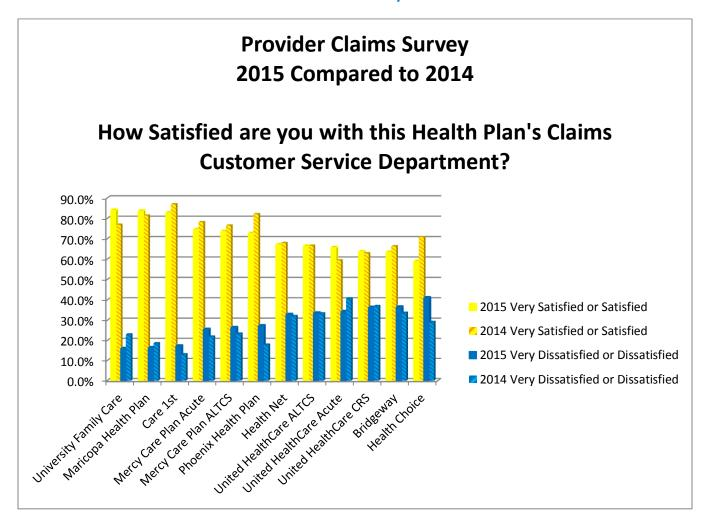
How Health Plans Compare Graph 4

2015 Provider Claims Survey Results





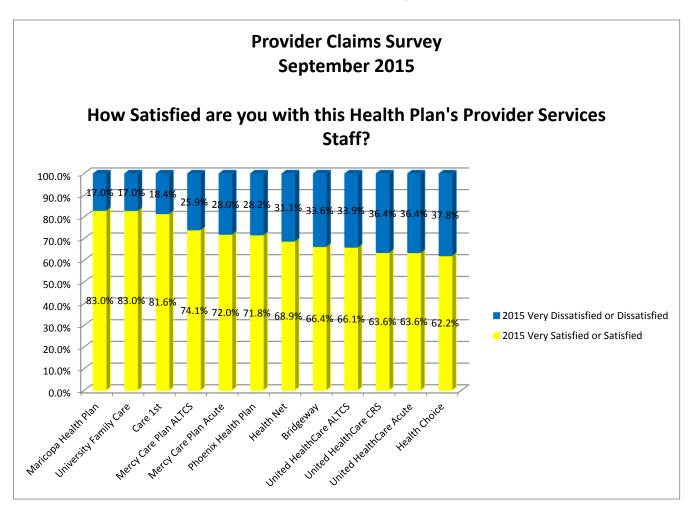
2015 Compared to 2014 Provider Claims Survey Results





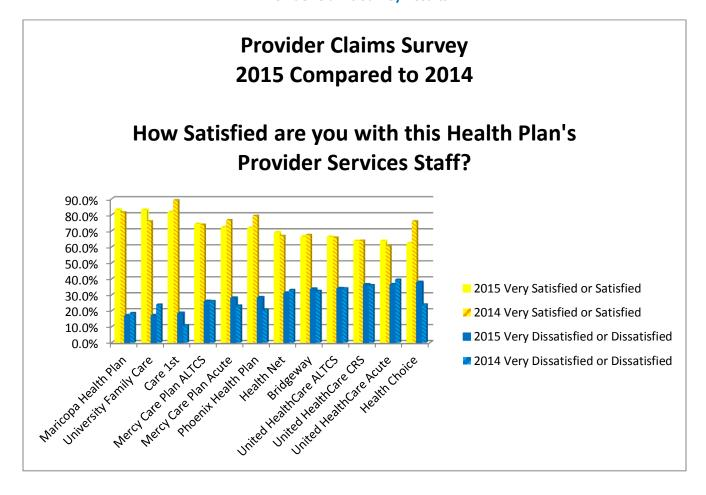
How Health Plans Compare Graph 5

2015 Provider Claims Survey Results





2015 Compared to 2014 Provider Claims Survey Results





Health Plan Specific Results

Bridgeway Health Solutions Results by Survey Question

AHCCCS expects the health plan to review the following plan specific results, identify any areas for improvement, and develop process improvement strategies. AHCCCS identifies Bridgeway's processing of initial claims, resolution and timeliness of resolution of claims issues, Claims Customer Service, and Provider Services Staff performance as continued opportunities for improvement and should be focus areas in its quality improvement plan.

How satisfied are you with this Health Plan's processing of your initial claims?		
Answer Options	Response Percent	Response Count
Very		
Dissatisfied	14.1%	34
Dissatisfied	19.5%	47
Satisfied	57.7%	139
Very		
Satisfied	8.7%	21
	Number of Respondents	241

How satisfied are you with this Health Plan's resolution of your claims issues?		
Answer Options	Response Percent	Response Count
Very		
Dissatisfied	17.8%	43
Dissatisfied	24.1%	58
Satisfied	52.3%	126
Very		
Satisfied	5.8%	14
Number of Respondents		241



Bridgeway Health Solutions Results by Survey Question Continued

How satisfied are you with this Health Plan's timeliness of resolution of your claims issues?		
Answer Options Response Percent		Response Count
Very Dissatisfied	19.5%	47
Dissatisfied	25.3%	61
Satisfied	49.4%	119
Very Satisfied	5.8%	14
Number of Respondents		241

How satisfied are you with this Health Plan's Claims Customer Service Department?		
Answer Options	Response Percent	Response Count
Very Dissatisfied	14.5%	35
Dissatisfied	22.0%	53
Satisfied	57.7%	139
Very Satisfied	5.8%	14
Number of Respondents		241

How satisfied are you with this Health Plan's Provider Services staff?		
Answer Options	Response Percent	Response Count
Very Dissatisfied	12.0%	29
Dissatisfied	21.6%	52
Satisfied	58.9%	142
Very Satisfied	7.5%	18
Number of Respondents		241



Care1st Health Plan, Arizona Results by Survey Question

AHCCCS expects the health plan to review the following plan specific results, identify any areas for improvement, and develop process improvement strategies. AHCCCS identifies Care1st's timeliness of resolution of claims issues as a focus area for its quality improvement plan.

How satisfied are you with this Health Plan's processing of your initial claims?		
Answer Options	Response Percent	Response Count
Very		
Dissatisfied	4.5%	11
Dissatisfied	12.7%	31
Satisfied	65.2%	159
Very		
Satisfied	17.6%	43
Number of Respondents		244

How satisfied are you with this Health Plan's resolution of your claims issues?		
Answer Options	Response Percent	Response Count
Very		
Dissatisfied	4.9%	12
Dissatisfied	12.3%	30
Satisfied	68.0%	166
Very		
Satisfied	14.8%	36
	Number of Respondents 24	

How satisfied are you with this Health Plan's timeliness of resolution of your claims issues?		
Answer Options	Response Percent	Response Count
Very		
Dissatisfied	4.5%	11
Dissatisfied	18.9%	46
Satisfied	64.3%	157
Very		
Satisfied	12.3%	30
	Number of Respondents	244



Care1st Health Plan, Arizona Results by Survey Question Continued

How satisfied are you with this Health Plan's Claims Customer Service Department?		
Answer Options	Response Percent	Response Count
Very		
Dissatisfied	6.1%	15
Dissatisfied	11.1%	27
Satisfied	68.4%	167
Very		
Satisfied	14.3%	35
	Number of Respondents	244

How satisfied are you with this Health Plan's Provider Services Staff?		
Answer Options	Response Percent	Response Count
Very		
Dissatisfied	6.1%	15
Dissatisfied	12.3%	30
Satisfied	63.1%	154
Very		
Satisfied	18.4%	45
	Number of Respondents	244



Health Choice Arizona Results by Survey Question

AHCCCS expects the health plan to review the following plan specific results, identify any areas for improvement, and develop process improvement strategies. AHCCCS identifies Health Choice's processing of initial claims, resolution and timeliness of resolution of claims issues, Claims Customer Service Staff, and Provider Services Staff performance as opportunities for significant improvement and should be focus areas in its quality improvement plan.

How sat	How satisfied are you with this Health Plan's processing of your initial claims?		
Answer Options	Response Percent	Response Count	
Very			
Dissatisfied	14.3%	36	
Dissatisfied	25.1%	63	
Satisfied	49.8%	125	
Very			
Satisfied	10.8%	27	
	Number of Respondents	251	

How satisfied are you with this Health Plan's resolution of your claims issues?		
Answer Options	Response Percent	Response Count
Very		
Dissatisfied	21.5%	54
Dissatisfied	27.1%	68
Satisfied	42.2%	106
Very		
Satisfied	9.2%	23
	Number of Respondents	251



Health Choice Arizona Results by Survey Question Continued

How satisfied are you with this Health Plan's timeliness of resolution of your claims issues?		
Answer Options	Response Percent	Response Count
Very		
Dissatisfied	25.1%	63
Dissatisfied	27.5%	69
Satisfied	37.1%	93
Very		
Satisfied	10.4%	26
Number of Respondents 251		

How satisfied are you with this Health Plan's Claims Customer Service Department?		
Answer Options	Response Percent	Response Count
Very		
Dissatisfied	18.7%	47
Dissatisfied	22.3%	56
Satisfied	48.2%	121
Very		
Satisfied	10.8%	27
Number of Respondents		251

How satisfied are you with this Health Plan's Provider Services staff?		
Answer Options	Response Percent	Response Count
Very		
Dissatisfied	15.1%	38
Dissatisfied	22.7%	57
Satisfied	49.4%	124
Very		
Satisfied	12.7%	32
	Number of Respondents	251



Health Net Access, Inc. Results by Survey Question

AHCCCS expects the health plan to review the following plan specific results, identify any areas for improvement, and develop process improvement strategies. AHCCCS identifies Health Net's processing of initial claims, resolution and timeliness of resolution of claims issues, Claims Customer Service, and Provider Services Staff performance as continued opportunities for improvement and should be focus areas in its quality improvement plan.

How satisfied are you with this Health Plan's processing of your initial claims?		
Answer Options	Response Percent	Response Count
Very		
Dissatisfied	10.0%	29
Dissatisfied	19.0%	55
Satisfied	59.5%	172
Very		
Satisfied	11.4%	33
Number of Respondents 2		289

How satisfied are you with this Health Plan's resolution of your claims issues?		
Answer Options	Response Percent	Response Count
Very		
Dissatisfied	11.1%	32
Dissatisfied	22.1%	64
Satisfied	58.5%	169
Very		
Satisfied	8.3%	24
Number of Respondents 289		

How satisfied are you with this Health Plan's timeliness of resolution of your claims issues?		
Answer Options	Response Percent	Response Count
Very		
Dissatisfied	13.1%	33
Dissatisfied	24.9%	62
Satisfied	53.6%	165
Very		
Satisfied	8.3%	29
	Number of Respondents	289



Health Net Access, Inc. Results by Survey Question Continued

How satisfied are you with this Health Plan's Claims Customer Service Department?		
Answer Options	Response Percent	Response Count
Very		
Dissatisfied	11.4%	33
Dissatisfied	21.5%	62
Satisfied	57.1%	165
Very		
Satisfied	10.0%	29
Number of Respondents		289

How satisfied are you with this Health Plan's Provider Services Staff?		
Answer Options	Response Percent	Response Count
Very		
Dissatisfied	12.1%	35
Dissatisfied	19.0%	55
Satisfied	58.5%	169
Very		
Satisfied	10.4%	30
	Number of Respondents	289



Maricopa Health Plan Results by Survey Question

AHCCCS expects the health plan to review the following plan specific results, identify any areas for improvement, and develop process improvement strategies.

How satisfied are you with this Health Plan's processing of your initial claims?		
Answer Options	Response Percent	Response Count
Very		
Dissatisfied	8.5%	14
Dissatisfied	11.5%	19
Satisfied	61.8%	102
Very		
Satisfied	18.2%	30
	Number of Respondents	165

How satisfied are you with this Health Plan's resolution of your claims issues?		
Answer Options	Response Percent	Response Count
Very		
Dissatisfied	9.1%	15
Dissatisfied	12.7%	21
Satisfied	61.8%	102
Very		
Satisfied	16.4%	27
	Number of Respondents 16	

How satisfied are you with this Health Plan's timeliness of resolution of your claims issues?		
Answer Options	Response Percent	Response Count
Very		
Dissatisfied	9.1%	15
Dissatisfied	14.5%	24
Satisfied	60.0%	99
Very		
Satisfied	16.4%	27
	Number of Respondents	165



Maricopa Health Plan Results by Survey Question Continued

How satisfied are you with this Health Plan's Claims Customer Service Department?		
Answer Options	Response Percent	Response Count
Very		
Dissatisfied	6.1%	10
Dissatisfied	10.3%	17
Satisfied	65.5%	108
Very		
Satisfied	18.2%	30
	Number of Respondents	165

How satisfied are you with this Health Plan's Provider Services Staff?		
Answer Options	Response Percent	Response Count
Very		
Dissatisfied	7.3%	12
Dissatisfied	9.7%	16
Satisfied	65.5%	108
Very		
Satisfied	17.6%	29
	Number of Respondents 165	



Mercy Care Plan Results by Survey Question

AHCCCS expects the health plan to review the following plan specific results, identify any areas for improvement, and develop process improvement strategies. AHCCCS identifies MCP's resolution of claims issues and timeliness of resolution (Acute Care and ALTCS EPD) and Provider Services Staff performance (ALTCS EPD) as continued opportunities for improvement. Additionally, for 2015 Claims Customer Service and Provider Services Staff performance (Acute Care) are also identified as opportunities for improvement. These should all be focus areas in MCP's quality improvement plan.

Acute Care

How satisfied are you with this Health Plan's processing of your initial claims?		
Answer Options	Response Percent	Response Count
Very		
Dissatisfied	8.2%	20
Dissatisfied	13.6%	33
Satisfied	58.4%	142
Very		
Satisfied	19.8%	48
	Number of Respondents	243

How satisfied are you with this Health Plan's resolution of your claims issues?		
Answer Options	Response Percent	Response Count
Very		
Dissatisfied	11.5%	28
Dissatisfied	17.7%	43
Satisfied	56.8%	138
Very		
Satisfied	14.0%	34
	Number of Respondents	243



Mercy Care Plan Results by Survey Question Continued

Acute Care

How satisfied are you with this Health Plan's timeliness of resolution of your claims issues?		
Answer Options	Response Percent	Response Count
Very		
Dissatisfied	14.0%	34
Dissatisfied	18.5%	45
Satisfied	51.4%	125
Very		
Satisfied	16.0%	39
	Number of Respondents 243	

How satisfied are you with this Health Plan's Claims Customer Service Department?		
Answer Options	Response Percent	Response Count
Very		
Dissatisfied	10.3%	25
Dissatisfied	15.2%	37
Satisfied	57.2%	139
Very		
Satisfied	17.3%	42
	Number of Respondents 24	

How satisfied are you with this Health Plan's Provider Services Staff?		
Answer Options	Response Percent	Response Count
Very		
Dissatisfied	11.9%	29
Dissatisfied	16.0%	39
Satisfied	54.3%	132
Very		
Satisfied	17.7%	43
	Number of Respondents	243



Mercy Care Plan Results by Survey Question

How satisfied are you with this Health Plan's processing of your initial claims?		
Answer Options	Response Percent	Response Count
Very		
Dissatisfied	9.5%	21
Dissatisfied	15.0%	33
Satisfied	53.6%	118
Very		
Satisfied	21.8%	48
	Number of Respondents 22	

How satisfied are you with this Health Plan's resolution of your claims issues?		
Answer Options	Response Percent	Response Count
Very		
Dissatisfied	10.0%	22
Dissatisfied	18.2%	40
Satisfied	54.1%	119
Very		
Satisfied	17.7%	39
	Number of Respondents	220

How satisfied are you with this Health Plan's timeliness of resolution of your claims issues?		
Answer Options	Response Percent	Response Count
Very		
Dissatisfied	10.9%	24
Dissatisfied	18.6%	41
Satisfied	51.8%	114
Very		
Satisfied	18.6%	41
	Number of Respondents	220



Mercy Care Plan Results by Survey Question Continued

How satisfied are you with this Health Plan's Claims Customer Service Department?			
Answer Options	Response Percent	Response Count	
Very			
Dissatisfied	12.3%	27	
Dissatisfied	14.1%	31	
Satisfied	55.0%	121	
Very			
Satisfied	18.6%	41	
	Number of Respondents 22		

How satisfied are you with this Health Plan's Provider Services Staff?			
Answer Options	Response Percent	Response Count	
Very			
Dissatisfied	10.5%	23	
Dissatisfied	15.5%	34	
Satisfied	53.2%	117	
Very			
Satisfied	20.9%	46	
	Number of Respondents 22		



Phoenix Health Plan Results by Survey Question

AHCCCS expects the health plan to review the following plan specific results, identify any areas for improvement, and develop process improvement strategies. AHCCCS identifies PHP's resolution of claims issues and timeliness of resolution of claims issues as continued opportunities for improvement. Additionally, for 2015, processing of initial claims, Claims Customer Service, and Provider Services Staff are also identified as opportunities for improvement. These should all be focus areas in PHP's quality improvement plan.

How satisfied are you with this Health Plan's processing of your initial claims?		
Answer Options	Response Percent	Response Count
Very		
Dissatisfied	15.3%	33
Dissatisfied	15.7%	34
Satisfied	56.0%	121
Very Satisfied	13.0%	28
	Number of Respondents	216

How satisfied are you with this Health Plan's resolution of your claims issues?		
Answer Options	Response Percent	Response Count
Very		
Dissatisfied	14.4%	31
Dissatisfied	17.6%	38
Satisfied	56.5%	122
Very		
Satisfied	11.6%	25
	Number of Respondents	216

How satisfied are you with this Health Plan's timeliness of resolution of your claims issues?		
Answer Options	Response Percent	Response Count
Very		
Dissatisfied	15.3%	33
Dissatisfied	18.5%	40
Satisfied	54.6%	118
Very		
Satisfied	11.6%	25
	Number of Respondents 210	



Phoenix Health Plan Results by Survey Question Continued

How satisfied are you with this Health Plan's Claims Customer Service Department?		
Answer Options	Response Percent	Response Count
Very		
Dissatisfied	13.0%	28
Dissatisfied	14.4%	31
Satisfied	60.2%	130
Very		
Satisfied	12.5%	27
	Number of Respondents	216

How satisfied are you with this Health Plan's Provider Services Staff?		
Answer Options	Response Percent	Response Count
Very		
Dissatisfied	14.4%	31
Dissatisfied	13.9%	30
Satisfied	58.3%	126
Very		
Satisfied	13.4%	29
Number of Respondents		216



University Family Care Results by Survey Question

AHCCCS expects the health plan to review the following plan specific results, identify any areas for improvement, and develop process improvement strategies.

How satisfied are you with this Health Plan's processing of your initial claims?		
Answer Options	Response Percent	Response Count
Very		
Dissatisfied	9.0%	18
Dissatisfied	13.0%	26
Satisfied	59.5%	119
Very Satisfied	18.5%	37
Number of Respondents 200		

How satisfied are you with this Health Plan's resolution of your claims issues?		
Answer Options	Response Percent	Response Count
Very		
Dissatisfied	11.0%	22
Dissatisfied	11.0%	22
Satisfied	61.0%	122
Very Satisfied	17.0%	34
	Number of Respondents	200

How satisfied are you with this Health Plan's timeliness of resolution of your claims issues?		
Answer Options	Response Percent	Response Count
Very		
Dissatisfied	11.0%	22
Dissatisfied	11.0%	22
Satisfied	60.5%	121
Very Satisfied	17.5%	35
	Number of Respondents	200



University Family Care Results by Survey Question Continued

How satisfied are you with this Health Plan's Claims Customer Service Department?		
Answer Options	Response Percent	Response Count
Very		
Dissatisfied	8.0%	16
Dissatisfied	8.0%	16
Satisfied	66.0%	132
Very		
Satisfied	18.0%	36
	Number of Respondents	200

How satisfied are you with this Health Plan's Provider Services Staff?		
Answer Options	Response Percent	Response Count
Very		
Dissatisfied	7.5%	15
Dissatisfied	9.5%	19
Satisfied	62.5%	125
Very		
Satisfied	20.5%	41
	Number of Respondents	200



AHCCCS expects the health plan to review the following plan specific results, identify any areas for improvement, and develop process improvement strategies. AHCCCS identifies UHCCPs processing of initial claims, resolution and timeliness of resolution of claims issues, Claims Customer Service and Provider Services Staff performance for all lines of business (Acute Care, CRS, and ALTCS EPD) as continued opportunities for improvement and should be focus areas in its quality improvement plan.

Acute Care

How satisfied are you with this Health Plan's processing of your initial claims?		
Answer Options	Response Percent	Response Count
Very		
Dissatisfied	12.7%	41
Dissatisfied	20.4%	66
Satisfied	54.3%	176
Very		
Satisfied	12.7%	41
Number of Respondents		324

How satisfied are you with this Health Plan's resolution of your claims issues?		
Answer Options	Response Percent	Response Count
Very		
Dissatisfied	15.1%	49
Dissatisfied	29.0%	94
Satisfied	45.4%	147
Very		
Satisfied	10.5%	34
	Number of Respondents	324



Acute Care

How satisfied are you with this Health Plan's timeliness of resolution of your claims issues?		
Answer Options	Response Percent	Response Count
Very		
Dissatisfied	16.0%	52
Dissatisfied	25.6%	83
Satisfied	47.2%	153
Very Satisfied	11.1%	36
	Number of Respondents	324

How satisfied are you with this Health Plan's Claims Customer Service Department?		
Answer Options	Response Percent	Response Count
Very		
Dissatisfied	14.8%	48
Dissatisfied	19.4%	63
Satisfied	55.2%	179
Very Satisfied	10.5%	34
	Number of Respondents	324

How satisfied are you with this Health Plan's Provider Services staff?		
Answer Options	Response Percent	Response Count
Very		
Dissatisfied	16.7%	54
Dissatisfied	19.8%	64
Satisfied	51.9%	168
Very Satisfied	11.7%	38
	Number of Respondents	324



CRS

How satisfied are you with this Health Plan's processing of your initial claims?		
Answer Options	Response Percent	Response Count
Very		
Dissatisfied	13.6%	27
Dissatisfied	19.7%	39
Satisfied	52.0%	103
Very		
Satisfied	14.6%	29
	Number of Respondents	198

How satisfied are you with this Health Plan's resolution of your claims issues?		
Answer Options	Response Percent	Response Count
Very		
Dissatisfied	15.7%	31
Dissatisfied	23.2%	46
Satisfied	48.0%	95
Very		
Satisfied	13.1%	26
	Number of Respondents	198

How satisfie	How satisfied are you with this Health Plan's timeliness of resolution of your claims issues?		
Answer Options	Response Percent	Response Count	
Very			
Dissatisfied	14.1%	28	
Dissatisfied	24.2%	48	
Satisfied	48.5%	96	
Very			
Satisfied	13.1%	26	
Number of Respondents		198	



CRS

How satisfied are you with this Health Plan's Claims Customer Service Department?			
Answer Options	Response Percent	Response Count	
Very Dissatisfied	14.1%	28	
Dissatisfied	22.2%	44	
Satisfied	50.5%	100	
Very Satisfied	13.1%	26	
	Number of Respondents	198	

How satisfied are you with this Health Plan's Provider Services staff?		
Answer Options	Response Percent	Response Count
Very		
Dissatisfied	17.2%	34
Dissatisfied	19.2%	38
Satisfied	49.0%	97
Very		
Satisfied	14.6%	29
	Number of Respondents	198

How satisfied are you with this Health Plan's processing of your initial claims?		
Answer Options	Response Percent	Response Count
Very		
Dissatisfied	14.3%	41
Dissatisfied	14.7%	42
Satisfied	53.1%	152
Very		
Satisfied	17.8%	51
Number of Respondents		286



How satisfied are you with this Health Plan's resolution of your claims issues?			
Answer Options	Response Percent	Response Count	
Very			
Dissatisfied	14.3%	41	
Dissatisfied	26.2%	75	
Satisfied	44.4%	127	
Very Satisfied	15.0%	43	
	Number of Respondents	286	

How satisfied are you with this Health Plan's timeliness of resolution of your claims issues?			
Answer Options	Response Percent	Response Count	
Very			
Dissatisfied	15.4%	44	
Dissatisfied	23.8%	68	
Satisfied	45.1%	129	
Very Satisfied	15.7%	45	
	Number of Respondents	286	

How satisfied are you with this Health Plan's Claims Customer Service Department?		
Answer Options	Response Percent	Response Count
Very		
Dissatisfied	15.4%	44
Dissatisfied	18.2%	52
Satisfied	51.4%	147
Very Satisfied	15.0%	43
Number of Respondents		286



How satisfied are you with this Health Plan's Provider Services staff?			
Answer Options	Response Percent	Response Count	
Very			
Dissatisfied	16.4%	47	
Dissatisfied	17.5%	50	
Satisfied	47.2%	135	
Very Satisfied	18.9%	54	
	Number of Respondents	286	