













### **Program Year 2020 Documentation Retention**

Presented by: Priscilla Clark with Myers and Stauffer LC November 2020



### Stage 3 Learning Objectives

- Understand what documentation that must be submitted for PY 2020.
- Understand what information must be contained in the documentation for each requirement.
- Learn common audit findings.











### Meaningful Use Requirements



### Meaningful Use (MU) Requirements

- All Eligible Professionals (EPs) are required to attest to Stage 3 of MU for PY 2020.
- All EPs must have 2015 Edition certified electronic health record technology (CEHRT) implemented.
- Must maintain at least 80% of all unique patients' data in CEHRT.
- Must perform at least 50% of all encounters at locations with CEHRT.
- 8 objectives and their related measures must be met.
  - 5 objectives are percentage-based measures
  - 3 objectives are yes/no measures
- If exclusions are selected, must meet exclusion criteria.
- Must report on minimum required number and type of eCQMs.



# Program Year 2020 Meaningful Use Reporting Period Length

#### • PI (EHR) Reporting Period:

- The PI (EHR) reporting period is 90 days for all EPs.
- The PI (EHR) reporting period must be within calendar year (CY) 2020.

#### eCQM Reporting Period:

- The eCQM reporting period is 90 days for all EPs.
- The eCQM reporting period must be within CY 2020.



#### **Definitions of Documentation Terms**

- EPs are required to upload documentation for each measure. The following slides describe the documentation required for each measure.
  - Standard Documentation: There are two standard types of documentation:
    - Yes/no standard documentation
    - Percentage-based standard documentation
  - Additional Documentation: The EP must submit standard documentation <u>and</u> the additional documentation listed.
  - Alternate Documentation: The EP has the option to submit alternate documentation in lieu of the standard documentation.



### Stage 3 Objectives

#	Objective	Type of Measure	Documentation	Resources
1	Protect Patient Health Information	Yes/No	See SRA webinar	SRA Webinar**
2	Electronic Prescribing	Percentage-Based	Percentage-Based Standard*	Electronic Prescribing Webinar**
3	Clinical Decision Support (CDS)	Yes/No	Yes/No Standard	Clinical Decision Support Webinar**
4	Computerized Provider Order Entry	Percentage-Based	Percentage-Based Standard	Computerize Provider Order Entry Webinar**
5	Patient Electronic Access	Percentage-Based	Additional Documents will be requested*	Patient Electronic Access Webinar**
6	Coordination of Care	Percentage-Based	Percentage-Based Standard*	Coordination of Care Webinar**
7	Health Information Exchange	Percentage-Based	Percentage-Based Standard*	Health Information Exchange Webinar**
8	Public Health Reporting	Yes/No	Yes/No Standard*	Public Health Reporting Webinar***

<sup>\*</sup>Additional documentation may be needed if exclusion is claimed.

<sup>\*\*</sup>For more detailed information, access the webinar or FAQ by clicking on the appropriate link above, then click the drop down arrow labeled "Educational Resources".



### Stage 3 Compliance Summary

#	Objective	Compliance	EP State Exceptions	Exclusions	Measure
1	Protect Patient Health Information	All EPs	No Exceptions	No Exclusions Available	N/A
2	Electronic Prescribing	All EPs	No Exceptions	Exclusion Available	M1
3	Clinical Decision Support	All EPs	No Exceptions	Exclusion Available for M2	M1, M2
4	Computerized Provider Order Entry	All EPs	No Exceptions	Exclusion Available	M1, M2, M3
5	Patient Electronic Access	All EPs	No Exceptions	Exclusion Available	M1, M2
6	Coordination of Care	All EPs	No Exceptions	Exclusion Available	M1, M2, M3
7	Health Information Exchange	All EPs	No Exceptions	Exclusion Available	M1, M2, M3
8	Registry Reporting (PHR/CDR)		Arizona Department of Health Services -	State Public Health Agency	
	Immunization Registry Reporting*	All EPs	No Exceptions	Exclusion Available	M1
	Syndromic Surveillance Reporting	All EPs	Exceptions for Arizona EPs	Exclusion Available	M2
	Electronic Case Reporting	All EPs	Exceptions for Arizona EPs	Exclusion Available	M3
	Public Health Registry Reporting**	All EPs	Exception for Arizona EPs < 100 cancer cases Exception for Arizona EPs not in Specialty List (7)	Exclusion Available	M4
	Clinical Data Registry Reporting	All EPs	No Exceptions	Exclusion Available	M5

<sup>\*</sup>Immunization Registry reporting requires bi-directional data exchange in order to meet the measure.

<sup>\*\*</sup>Cancer Registry accepted for EP specialties: Dermatologists, Gastroenterologists, Hematologists, Medical Oncologists, Radiation Oncologists, Surgeons and Urologists.



### Stage 3 Exclusions\*

#	Objective	Exclusion 1	Exclusion 2	Exclusion 3	Exclusion 4	Exclusion 5
1	Protect Patient Health Information	None	None	None	None	None
2	Electronic Prescribing	< 100 Permissible Prescriptions	< 10 miles No Pharmacies	None	None	None
3	Clinical Decision Support	None	< 100 Medication Orders	None	None	None
4	Computerized Provider Order Entry	< 100 Medication Orders	< 100 Laboratory Orders	< 100 Diagnostic Imaging Orders	None	None
5	Patient Electronic Access	No Office Visits	Broadband**	None	None	None
6	Coordination of Care	No Office Visits	Broadband**	None	None	None
7	Health Information Exchange	< 100 Transfer/Refer	Broadband**	None	None	None
8	Registry Reporting <ul><li>Public Health Registry</li><li>Clinical Data Registry</li></ul>	Do not administer Registry not accepting Readiness not declared	Data not collected Registry not accepting Readiness not declared	Do not diagnose/treat Registry not accepting Readiness not declared	Do not diagnose/treat Registry not accepting Readiness not declared	Do not diagnose/treat Registry not accepting Readiness not declared

<sup>\*</sup>Additional documentation needed for exclusions.

<sup>\*\*</sup>Arizona EPs are unable to meet this exclusion per CMS.











### 2015 Edition CEHRT



#### 2015 Edition CEHRT

- EPs must use 2015 Edition CEHRT for PY 2020.
- The 2015 Edition CEHRT did not have to be implemented on January 1, 2020.
  - The CEHRT must be implemented by the first day of the PI (EHR) reporting period.
  - The CEHRT must be certified by ONC as a 2015 Edition product by the last day of the PI (EHR) reporting period.
    - For example, the 2015 Edition may have been implemented by the practice before the start of the PI (EHR) reporting period even though the product is still pending ONC certification. However, the certification must be approved by ONC by the last day of the PI (EHR) reporting period.
- See the ONC website to learn when various CEHRT products were certified.




#### Documentation for 2015 Edition CEHRT

- EPs must use 2015 Edition CEHRT for PY 2020.
- CEHRT documentation should include:
  - Date the 2015 edition CEHRT was implemented;
  - Edition number; and
  - Practice name.
- Examples: CEHRT contract, vendor letter, etc.



### **Documentation Example**



<sup>\*</sup>Ensure documentation includes the items listed on slide 12 and is dated appropriately.











### General Requirements Documentation



### General Requirements

- Must maintain at least 80% of all unique patients' data at locations with CEHRT in the CEHRT.
- Must perform at least 50% of all encounters at locations with CEHRT.
  - EPs who practice in multiple locations must have 50% or more of their patient encounters during the PI (EHR) reporting period at a location(s) equipped with CEHRT.



### Documentation for General Requirements

- Submit a detailed encounter listing for the reported 90-day PI (EHR) reporting period in <a href="Excel">Excel</a> containing the following fields:
  - Patient name or unique identifier
  - Date of service
  - Date of birth
  - Location name
  - Identify which patients/encounters do not have data maintained in the CEHRT if they were seen at a location that has CEHRT.



### General Requirement Documentation Example\*

Patient ID	Patient DOB	Patient DOS	Location Name	In CEHRT
111	9/9/2000	10/1/2020	Phoenix Office	Yes
112	3/21/1996	10/2/2020	Phoenix Office	Yes
113	5/2/1985	10/3/2020	Phoenix Office	Yes
114	6/4/1990	10/4/2020	Tucson Office	No
115	7/2/1995	10/10/2020	Phoenix Office	Yes
116	10/11/1975	10/10/2020	Tucson Office	No
117	5/9/1965	10/10/2020	Phoenix Office	Yes
118	11/20/1973	10/10/2020	Phoenix Office	Yes
119	8/9/1983	10/10/2020	Phoenix Office	Yes
120	12/2/1979	10/10/2020	Phoenix Office	Yes

<sup>\*</sup>Additional documentation to validate the accuracy of the general requirement patient detail may be requested.











### Percentage-Based Documentation



# Standard Documentation: Percentage-Based Measures

- Unless otherwise specified, submit the CEHRT dashboard for all percentage-based measures.
- CEHRT dashboard\* should:
  - Reflect the correct PI (EHR) reporting period;
  - Include the provider name;
  - Reflect all percentage-based measures; and
    - Numerators\*\*
    - Denominators
    - Measure Percentages
  - Match the attestation\*\*\*.

<sup>\*\*\*</sup>If the EP practices at multiple locations with CEHRT they should submit CEHRT dashboard reports for all locations and add the MU data together when attesting.



<sup>\*</sup>In certain situations, a non-CEHRT generated report may be necessary. The use of non-CEHRT generated reports may be permitted upon AHCCCS review and approval.

<sup>\*\*</sup>If the EP used opt-out patients to meet the measure thresholds for objective 5, additional supporting documentation is required. Further detail regarding opt-out patients is discussed later in the presentation.

# Standard Documentation: Percentage-Based Measures Continued

- If attesting to an exclusion for a measure, the CEHRT dashboard may be utilized to support meeting the exclusion criteria for certain measures.
- If the exclusion is not supported by the CEHRT dashboard, alternate documentation is required.
  - Alternate documentation: Provide supporting documentation, other than the CEHRT dashboard, that demonstrates the EP meets the exclusion.



### Percentage-Based Documentation Example

Objective Measures Summary	,				Reporting Period: 10/1/2019-12/29/2011 Medicaid Stage EHR Direc
Objective 1					
Measure Name		Status			
Protect Patient Health Information		✓			
Objective 2					
Measure Name		Status	Threshold	Score	Count
E-Prescribing	Exclusion Available: Minimum denominator	37	> 60%	100%	62 / 62 Orders
Objective 3					
Measure Name		Status			
Clinical Decision Support					
Drug Interaction Checks	240	•			
Objective 4					
Measure Name		Status	Threshold	Score	Count
CPOE - Medications	Exclusion Available: Minimum denominator	~	>60%	98.7%	73 / 74 Orders
CPOE - Labs		~	>60%	100%	387 / 387 Orders
CPOE - Imaging	Exclusion Available: Minimum denominator	✓	> 60%	98.1%	50 / 51 Orders
Objective 5					
Measure Name		Status	Threshold	Score	Count
Patient Electronic Access*		✓	>80%	98.5%	250 / 254 Patients
Patient Education*		✓	>35%	99.7%	253 / 254 Patients
Objective 6					
Measure Name		Status	Threshold	Score	Count
Patients Access Health Information*		<b>✓</b>	>5%	56.7%	144 / 254 Patients
Secure Messaging*		✓	> 5%	77.6%	197 / 254 Patients
Patient-Generated Data		~	> 5%	28.4%	72 / 254 Patients

<sup>\*</sup>Ensure documentation includes the items listed on slide 19 and is dated appropriately.



### Objective 5: Patient Electronic Access\*

#### Measure 1 Only

- Percentage-based standard documentation (see slide 19).
- Copy of instructions provided to patients on how to authenticate their access through the API. Examples
  included on following slides.
- Copy of information given to patients on available applications that leverage the API. Examples included on following slides.

#### Measure 1 and 2

- If patients that opted out of the patient portal are included in the numerator for either measure an Opt-Out Patient Audit Log must be submitted and include the following:
  - Patient name or unique identifier
  - Date of service
  - Date of birth
  - Confirmation the health information was timely made available
  - Confirmation the patient opted-out of participation

<sup>\*</sup>For additional information see the <u>Patient Electronic Access</u> webinar. To access the webinar click on the link, then click the drop down arrow labeled "Educational Resources".



### Documentation Examples – Authenticate Access

Hello Document Testbauer, Thank you for your recent visit with As a patient, you now have secure online access to your electronic health records through MyChart. MyChart allows you to send messages to your care team, view your test results, schedule appointments, renew a prescription, pay your bill and more. You can now register for your MyChart account mychart. If you have any questions or need assistance, please call our MyChart help desk at 505-923-5590.

<sup>\*</sup>Practice confirmed that the information above is emailed to every patient immediately after the visit. MyChart is connected to the practice's CFHRT via an API.



### Documentation Examples – Available Applications

DOWNLOAD THE MYCHART Mobile App! After you create your Account and activate MyChart you can download the mobile app in order to access MyChart on your smartphone without having to login through your account each time.

<sup>\*</sup>This is an example of available applications. This is included in the email sent to patients on the previous slide.



### Documentation Examples – Available Applications



<sup>\*</sup>Apple Health is connected to CareNotify via an API. This information was distributed to patients via email.



### Documentation Examples - Opt-Out Patient Audit Log

Patient ID	Patient DOB	Provider	Service Date	Health Information Made Available Timely	Patient Opted-Out of Participation
111	9/9/2020	Dr. Oz	10/1/2019	Yes	Yes
112	3/21/1996	Dr. Oz	10/2/2019	<b>Ve</b> s	Yes
113	5/2/1985	Dr. Oz	10/3/2019	Yes	Yes
114	6/4/1990	Dr. Oz	10/4/2019	Yes	Yes
115	7/2/1995	Dr. Oz	10/5/2019	Yes	Yes
116	10/11/1975	Dr. Oz	10/6/2019	Yes	Yes
117	5/9/1965	Dr. Oz	10/7/2019	Yes	Yes
118	11/20/1973	Dr. Oz	10/8/2019	Yes	Yes
119	8/9/1983	Dr. Oz	10/9/2019	Yes	Yes
120	12/2/1979	Dr. Oz	10/10/2019	Yes	Yes

- The Opt-Out Patient Audit Log must include only patients that had a visit during the PI (EHR) reporting period.
- Additional documentation to validate the accuracy of the audit log may be requested if selected for post-payment audit. For example, a copy of the document the patient signs stating he/she opts-out.



# Objective 6, Measure 3: Coordination of Care through Patient Engagement\*

- Percentage-based standard documentation (see slide 19).
- Upload an explanation\*\* of what patient generated health data is being utilized and how the CEHRT is capturing that data.



<sup>\*</sup>For additional information see the <u>Coordination of Care webinar</u>. To access the webinar click on the link, then click the drop down arrow labeled "Educational Resources".

<sup>\*\*</sup>Additional documentation may be requested after review of the provider's methodology.









### Yes/No Documentation



## Standard Documentation: Yes/No Measures

- Documentation to support yes/no measures must be submitted.
- The CEHRT dashboard alone cannot be used to support these measures.
- Documentation could include:
  - Screen shots from the CEHRT or vendor letters to support the applicable functionalities were enabled or the actions required were performed.
  - Documentation submitted should:
    - Include the provider and/or practice name, as applicable;
    - Reflect results for the measure;
    - Be clearly legible; and
    - Reflect the date the requirement was met (see next slide).



# Standard Documentation: Yes/No Measures Continued

- The appropriate date\* of supporting documentation varies depending on the measure.
  - Security Risk Analysis (SRA) (Objective 1): The SRA must be completed on or after the end of the PI (EHR) reporting period and no later than December 31, 2020.
  - Clinical Decision Support Rule (CDS) and Drug-Drug and Drug-Allergy Interaction Checks (Objective 3): Reflect a date the requirement was met during the PI (EHR) reporting period.
  - Public Health Measures (Objective 8): Reflect the date the EP active engagement option (1, 2, or 3) milestone was achieved. \*\*

<sup>\*\*</sup>See slide 40 for the appropriate date for each active engagement option.



<sup>\*</sup>Documentation should reflect the date the requirements were met. For example, if submitting a screen shot, capture the date the screenshot was taken (i.e. the date in the toolbar).

## Objective 1: Protect Patient Health Information Date

 The SRA must be completed on or after the end of the PI (EHR) reporting period and no later than December 31, 2020 and <u>must show date completed</u>.

Program Year	PI Reporting Period	When do I complete the Annual SRA?
2020	01.01.2020 - 03.31.2020	03.31.2020 - 12.31.2020
2020	10.01.2020 - 12.29.2020	12.29.2020 - 12.31.2020
2020	06.01.2020 - 08.29.2020	08.29.2020 - 12.31.2020
2020	10.03.2020 - 12.31.2020	12.31.2020

The SRA report <u>must</u> include the completion date (Month/Day/Year).



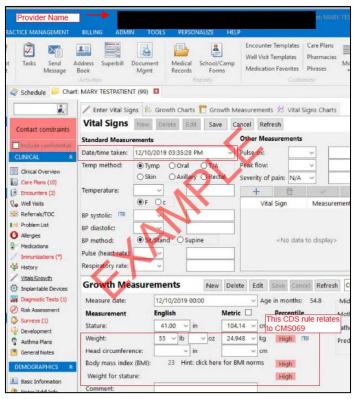
# Objective 3, Measure 1: Documentation for Clinical Decision Support

- Documentation submitted should:
  - Include the provider and/or practice name;
  - Five CDS interventions related to four or more eCQMs\* were enabled;
  - Be clearly legible; and
  - Reflect the date the requirement was met during the PI (EHR) reporting period.
- For example, screen shots from the CEHRT or vendor letters to support the five CDS rules were enabled.



<sup>\*</sup>Absent four eCQMs related to an EPs scope of practice or patient population, the CDS interventions must be related to high-priority health conditions.


### **CDS Documentation Examples**



<sup>\*</sup>Ensure documentation includes the items listed on slide 32 and is dated appropriately.



### **CDS Documentation Examples**



<sup>\*</sup>Ensure documentation includes the items listed on slide 32 and is dated appropriately.



# Objective 3, Measure 1: Clinical Decision Support

- Other types of documents can support CDS rules as long as the documentation supports 5 CDS rules related to 4 or more eCQMs were implemented during the PI (EHR) reporting period.
  - System settings from during the PI (EHR) reporting period that demonstrate functionality was enabled prior to period and cannot be disabled.
- See additional information, on the <a href="#">CDS Tip Sheet</a>.



## Objective 3, Measure 2 Documentation for Drug-Drug & Drug-Allergy Interaction Checks

- Documentation submitted should:
  - Include the provider and/or practice name;
  - Drug-drug and drug-allergy interaction checks were enabled;
  - Be clearly legible; and
  - Reflect the date the requirement was met during the PI (EHR) reporting period.
- For example, screen shots from the CEHRT or vendor letters to support drug-drug and drug-allergy interaction checks were enabled.



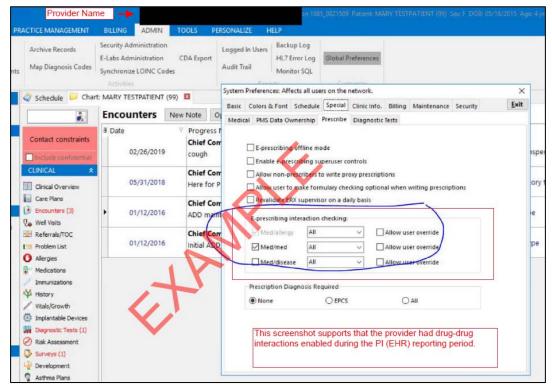
# Objective 3, Measure 2 Exclusion Documentation for Drug-Drug & Drug-Allergy

- Exclusion: Writes fewer than 100 medication orders.
  - The CEHRT dashboard\* shows that the EP wrote fewer than 100 medication orders during the PI (EHR) reporting period; or
  - o Provide supporting documentation, other than the CEHRT dashboard, that demonstrates the EP has fewer than 100 medication orders.

<sup>\*</sup>Example of appropriate CEHRT dashboard is on slide 21.



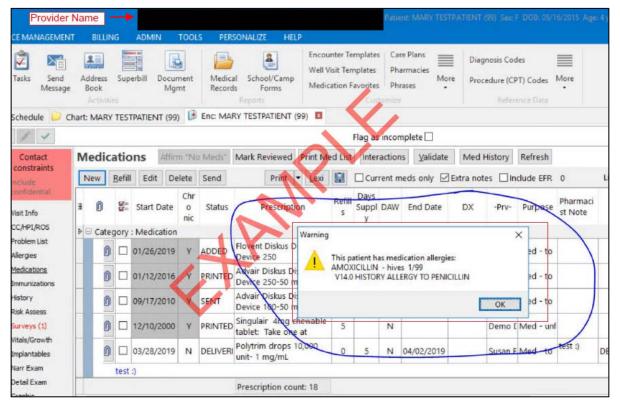
### Drug-Drug & Drug-Allergy Documentation Examples



<sup>\*</sup>Ensure documentation includes the items listed on slide 36 and is dated appropriately. For example, the screen shot could include the toolbar on the bottom right of the screen to show the date the screen shot was taken. The date needs to be within the PI (EHR) reporting period.



### Drug-Drug & Drug-Allergy Documentation Examples



<sup>\*</sup>Ensure documentation includes the items listed on slide 36 and is dated appropriately.



# Objective 8: Documentation for Public Health Reporting

- Documentation must prove that the EP's level of active engagement was met.
- Documentation must be dated to show when the active engagement option (1, 2, or 3) milestone was achieved.
  - Active Engagement Option 1: The completion date can occur before calendar year 2020 if the EP has not progressed and is still in active engagement option 1, but no later than 60 days from the start of the PI (EHR) reporting period.
  - Active Engagement Option 2: The completion date can occur before calendar year 2020 if the EP has not progressed and is still in active engagement option 2.
  - Active Engagement Option 3: The completion date can occur before calendar year 2020 if the EP is still in active engagement option 3.



# Objective 8: Documentation for Public Health Reporting

- Active engagement documentation (see slide 40)
  - Documentation submitted should:
    - Include the provider or practice name;
    - Reflect EP's level of active engagement;
    - Be clearly legible; and
    - Reflect the date the requirement was met (see slide 40).
  - Example of supporting documentation to meet this measure is on the upcoming slides.



# Objective 8: Documentation for Public Health Reporting

#### Exclusion Documentation\*

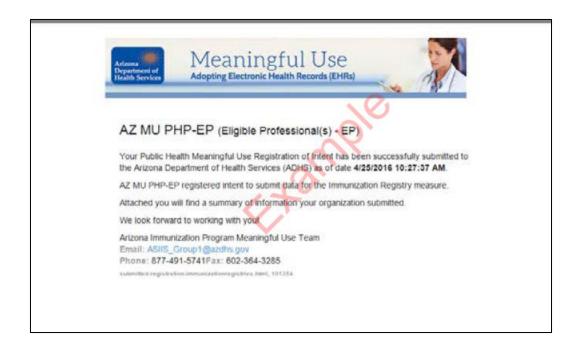
- Additional Documentation\*\* for Exclusion 1: Explain and document why the EP does not or is not required to collect the data for the applicable measure in their jurisdiction.
- Additional Documentation\*\* for Exclusions 2 and 3: An EP must complete
  two actions in order to find available registries or claim an exclusion:
  - Determine whether his or her jurisdiction endorses or sponsors a registry; and
  - Determine whether a National Specialty Society or other specialty society with which he or she is affiliated endorses or sponsors a registry.

<sup>\*\*</sup>For example, a letter on the practice letter head explaining the reason or steps taken to determine why the EP meets the exclusion.



<sup>\*</sup>Exclusions for measure 2 (Syndromic Surveillance) and measure 3 (Electronic Case Reporting) does not require any documentation.

#### Immunization Documentation Example



<sup>\*</sup>Ensure documentation includes the items listed on slide 41 and is dated appropriately.



#### Immunization Documentation Example



<sup>\*</sup>Ensure documentation includes the items listed on slide 41 and is dated appropriately.




#### Syndromic Surveillance Documentation Example



<sup>\*</sup>Ensure documentation includes the items listed on slide 41 and is dated appropriately.




#### Public Health Registry Documentation Example



<sup>\*</sup>Ensure documentation includes the items listed on slide 41 and is dated appropriately.



## Clinical Data Registry Documentation Example



<sup>\*</sup>Ensure documentation includes the items listed on slide 41 and is dated appropriately.



# Objective 8: Summary of Appropriate Documents

Registration	Testing and Validation	Production	
Email confirmation from the ADHS Public Health MU Portal	Email communications with ADHS	Email communication with ADHS when EP is in production	
Email/letter from ADHS with status	Onboarding meeting notes	Production acknowledgements of messages received	
	Acknowledgements of Messages received for testing	Submission report	
	Email/letter from ADHS with status	Email/letter from ADHS with status	

<sup>\*</sup>Examples of all the documents listed above were identified in the <u>ADHS Public Health Webinar</u>. To access the webinar click on the link, then click the drop down arrow labeled "Educational Resources".











## eCQM Documentation



#### Stage 3 eCQM Requirements

- EPs must attest to 6 out of 47 available eCQMs.
  - 6 outcome measures
  - 27 high priority measures
  - 14 remaining measures
- Priority Level 1: If relevant, at least one eCQM should be an outcome measure.
  - Priority Level 2: If no outcome measure is relevant, at least one eCQM should be a high priority measure.
    - **Priority Level 3**: If no outcome or high priority measures are relevant, report on relevant measures if possible.

Clinical Quality Measures Webinar\*

<sup>\*</sup>To access the webinar click on the link above, then click the drop down arrow labeled "Educational Resources".

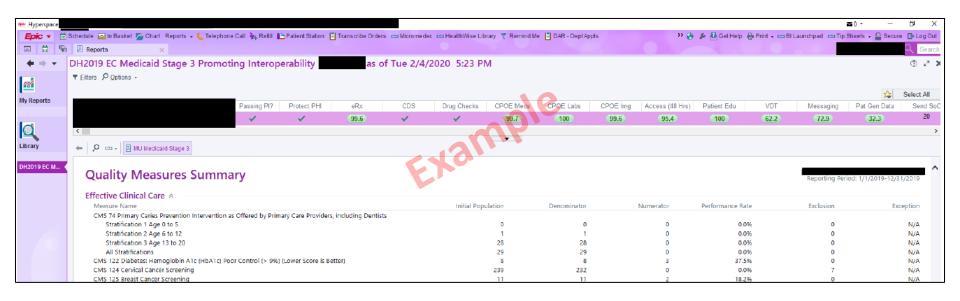


#### **Documentation Required**

- Run an eCQM report from the CEHRT for the appropriate reporting period.
- Prove the eCQM data was calculated by 2015 Edition CEHRT.
  - The report must show the CEHRT name/edition; or
  - Screen shots demonstrating how the report was pulled from the CEHRT.
- The report should include the following:
  - The required number and type of eCQMs.
  - The numerator and denominator for each eCQM.
  - The provider name.
  - The proper reporting period.
    - The eCQM reporting period is 90 days for all EPs.
    - The eCQM reporting period must be within CY 2020.



#### eCQM Documentation Example



<sup>\*</sup>Ensure documentation includes the items listed on slide 51 and is dated appropriately.











## Patient Volume Requirements



#### Patient Volume Overview

#### Patient Volume Reporting Period:

- The patient volume reporting period is 90 days for all EPs.
- The patient volume reporting period must be within calendar year (CY) 2019.
- EP must have a Medicaid percentage threshold greater than or equal to 30% (20% for pediatricians with reduced payment).
  - Numerator\*: Is comprised of the total Medicaid encounters (Not including CHIP)
  - Denominator: is comprised of all payor encounters (including Medicaid and CHIP).

<sup>\*</sup>Certain EPs are allowed to add the needy encounters to the numerator patient volume, see slide 57 for additional details.



#### Medicaid Patient Volume Requirements

- Medicaid Encounter: Service on any one day to a Medicaidenrolled individual, regardless of payment liability.
  - This includes zero-pay claims and encounters with patients in Title XXI-funded Medicaid expansions, but not separate CHIP programs.



#### Medicaid Patient Volume Requirements

- Providers attesting to Medicaid patient volume cannot be hospital-based.
  - Hospital-based requirement: A provider must have less than 90% of their Medicaid patient encounters in an inpatient hospital (POS 21) and emergency room (POS 23) setting in a 12-month period in the prior calendar year.
- A provider is exempt from the hospital-based requirement if the provider practices predominantly at an FQHC/RHC.



#### **Needy Patient Volume Requirements**

- Certain EPs are allowed to include the needy encounters to the Medicaid patient volume.
- Support having greater than or equal to 30% needy patient volume (20% for pediatricians with reduced payment).
- Needy Encounters:
  - Medicaid patient encounters
  - CHIP patient encounters
  - Patient encounters for services rendered to an individual on any one day on a sliding scale or that were uncompensated.



#### **Needy Patient Volume Requirements**

- If attesting to needy patient volume, must meet the following definition.
  - Practice predominantly: A provider for whom the clinical location for over 50% of the EP's total patient encounters over a period of 6 months in the prior calendar year must occur at an FQHC/RHC.



#### Patient Volume Requirements

• When reporting patient volume providers may choose to report **individual** patient volume or use the **group's** patient volume.

#### Individual Patient Volume:

Include encounters rendered by provider applying for payment.

#### Group Patient Volume:

 Providers may use the group's patient volume. In doing so, their patient volume must include all encounters from all providers in the group during the reporting period.



### Group Volume

- A group is defined as all locations and providers under a business entity. The single business entity can be linked by any of the following:
  - Multiple Employer Identification Number (TIN)
  - Multiple National Provider Identifier (NPI)
  - Multiple Group AHCCCS Provider Numbers



#### Documentation for Patient Volume

- Medicaid patient volume requirements and necessary documentation is detailed in the <u>Report Layout for</u> <u>Medicaid Patient Volume</u> tip sheet.
- Needy patient volume requirements and necessary documentation is detailed in the <u>Report Layout for</u> <u>Needy Patient Volume</u> tip sheet.











## Other Eligibility Requirements

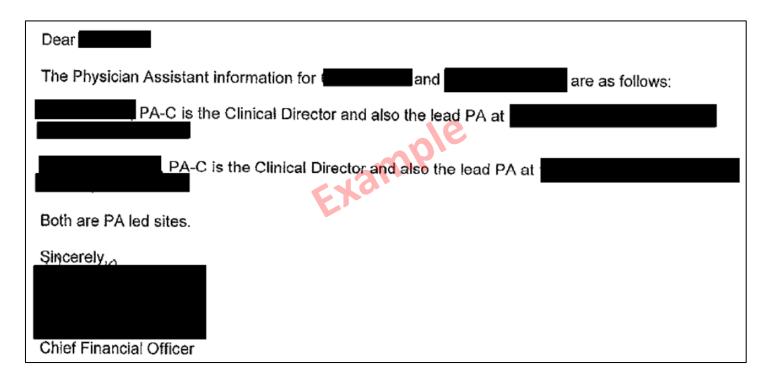


#### Physician Assistant (PA)

- Documentation to support a PA leads the practice. A PA is leading a practice under any of the following circumstances:
  - PA is the primary provider in a clinic (for example, when there is a part-time physician and full-time PA, the PA would be considered as the primary provider)
  - PA is a clinical or medical director at a clinical site of practice OR
  - PA is an owner of an RHC
- Supporting documentation may be requested by AHCCCS if needed.



## PA-Led Documentation Example



<sup>\*</sup>Ensure documentation supports the requirement on slide 63.











## **Audit Findings**



#### What Happens During an Audit?

- All providers that receive a Medicaid PI incentive payment could potentially be selected by AHCCCS for post-payment audit.
- If selected, AHCCCS post-payment analysts will conduct a thorough review of the documentation attached to the EP's attestation in ePIP to determine if it meets the program requirements.
- AHCCCS may have follow-up questions or make additional documentation requests.



#### **Documentation Retention**

 All documentation to support meaningful use is REQUIRED to be kept for a minimum of SIX YEARS after date of attestation.





### Transmitting Patient Health Information (PHI)

- All documentation must be uploaded via ePIP.
- If assistance is needed, please contact AHCCCS.
- DO NOT submit PHI via unsecure email.
- All documentation containing PHI MUST be transmitted SECURELY.



#### Common Audit Findings

- Failure to provide sufficient documentation for protecting electronic health information.
- The CEHRT dashboard does not show the PI (EHR) reporting period or EP name.
- Failure to maintain proper documentation and practice no longer has access to the CEHRT.
- Supporting documentation does not have the appropriate dates.
- Including data for the entire practice in the reported CEHRT report rather than data for the individual EP.



#### Resources

- CMS PY 2020 Stage 3 Tip Sheet
- CMS Broadband Access Exclusion
- Federal Final Rule Modified Stage 2 and Stage 3
- Program Year 2020 Stage 3 FAQ\*
- See <u>AHCCCS website</u>\* for webinars and FAQs on all stage 3 requirements, along with other educational material to assist you with successfully attesting for the PI Program.



<sup>\*</sup>To access the webinar or FAQ click on the appropriate link above, then click the drop down arrow labeled "Educational Resources".

### **Contact Information**

Agency	Help With	Email	Phone
AHCCCS	PI Program	EHRIncentivePayments@azahcccs.gov	(602) 417-4333
Health Current	Educational Assistance & Support	ehr@healthcurrent.org	(602) 688-7210



## Questions?



## Thank You.

