

UnitedHealthcare CRS Presentation

BH Service Delivery to Children in Foster Care

January 8, 2018

Summary of Measures

Quarterly trend data for 4/1/2016 - 12/31/2017

- Penetration Rate
- Top 5 Utilized Services by units
- Crisis Services Utilization 2 hour response (performance vs contract requirement)
- Rapid Response 72 hour response (performance vs contract requirement)
- HCTC Utilization # of foster children, average LOS
- Respite Utilization
- Reunification Services
- Network Development



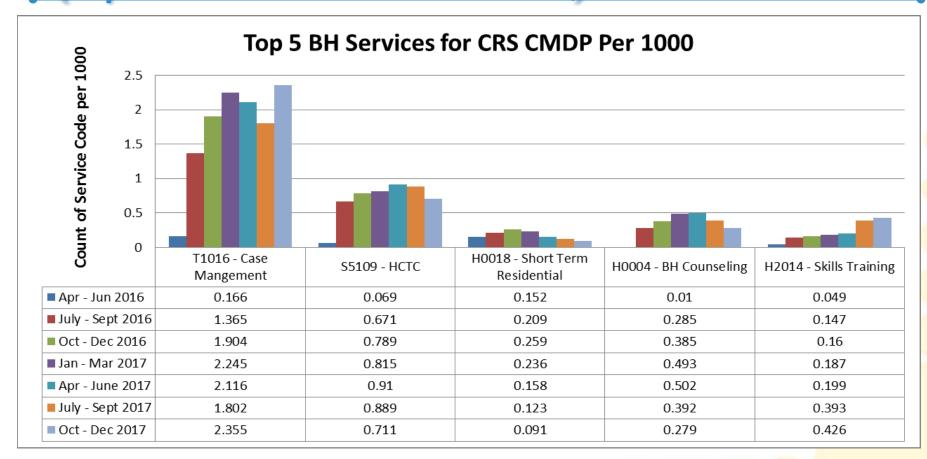
CRS Trended Quarterly CMDP Penetration Rate (April 2016 – Dec 2017)





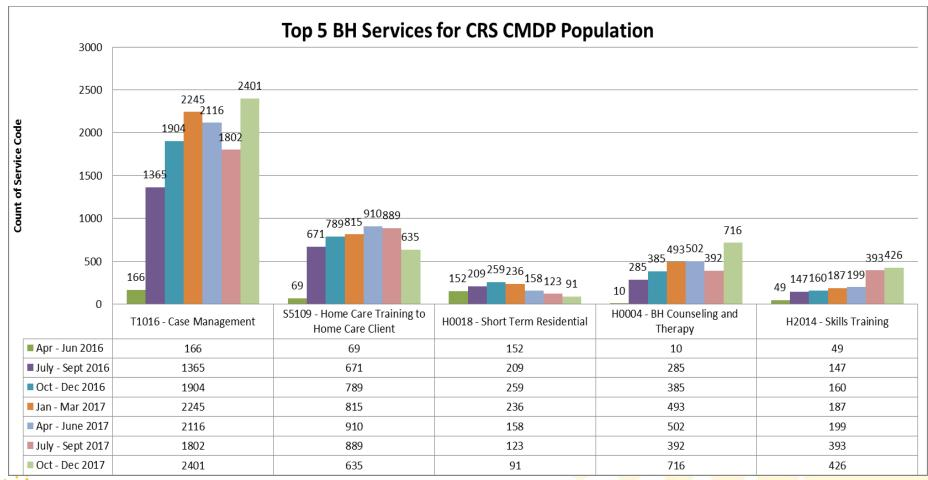
* Oct '17 – Dec '17 show decline due to claims lag

CRS CMDP Top 5 Services Per 1000 (Apr 2016 – Dec 2017)



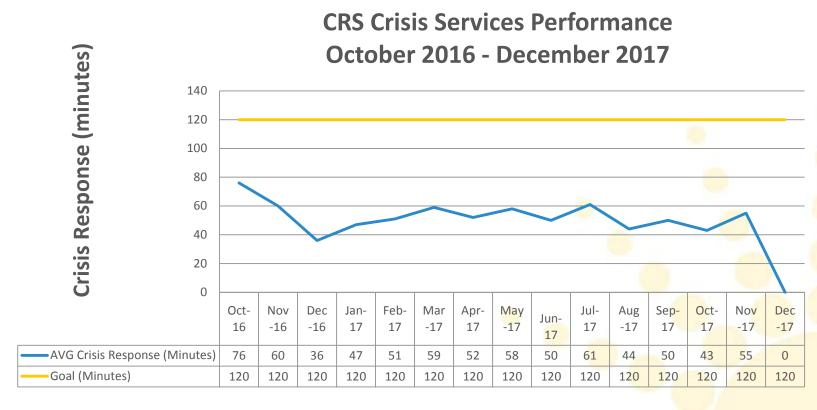


CRS CMDP Top 5 Services (Apr 2016– Dec 2017)





CRS Crisis Services (Oct 2016 – Dec 2017)

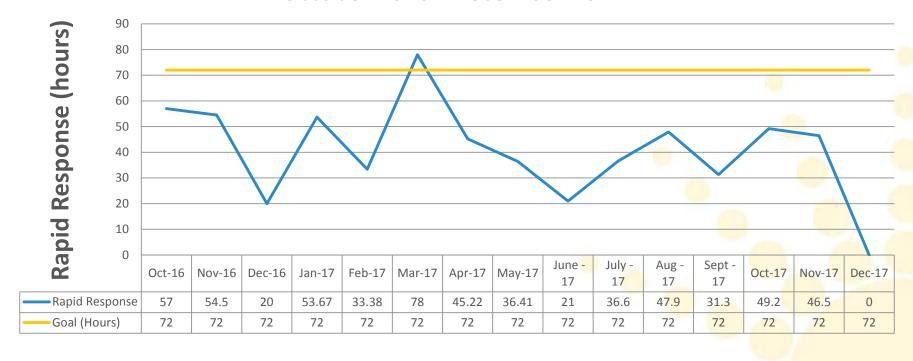


*December 2017 response time not available at time of report.



CRS Average Rapid Response Time (Oct 2016 – Dec 2017)

CRS Rapid Response Performance October 2016 - December 2017

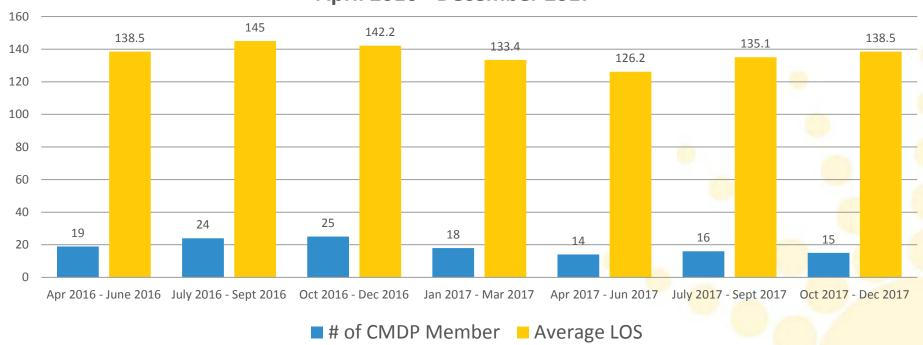


*December 2017 response time not available at time of report.



CRS CMDP HCTC & Average LOS (April 2016 – Dec 2017)

CRS CMDP HCTC Average LOS April 2016 - December 2017



Overall Average Length of Stay for the CRS CMDP population is 137 days.



CRS CMDP Respite Utilization (Oct 2016 – Dec 2017)

UnitedHealthcare CRS CMDP Respite					
Utilization for CYE '17	Oct - Dec 2016	Jan - Mar 2017	Apr - Jun 2017	Jul - Sept 2017	Oct - Dec 2017
Total Elig CRS CMDP Members by Quarter	420	398	401	380	351
# of Respite Units	1568	1644	1702	1697	1578
# of CRS CMDP Utilized Respite Hours	114	172	189	163	156
% of Utilization	27%	43%	47%	43%	44%



CRS CMDP Reunification Services (Oct 2016 – Dec 2017)

- 2016 (Oct Dec): Behavioral Counseling & Therapy
 - o Total # of CRS Foster Care Members: 4
 - H0004 HR (Family/Couple with Client) = 59 Units
 - H0004 HS (Family/Couple w/o Client) = 0
 - TOTAL = 59 Units
 - 2017 (January December): Behavioral Counseling & Therapy
 - Total # of CRS Foster Care Members: 52
 - H0004 HR (Family/Couple with Client) = 628 Units
 - H0004 HS (Family/Couple w/o Client) = 210 Units
 - TOTAL = 838 Units



Network Development- CRS





CRS Network Development (as of Dec 2017)

Network Challenge

 Step down from BH placement to a DCS group home or foster home for children with complex medical needs who are stable and have BH and DD needs.

Solution: Continue to work with contracted providers and DDD to create placements that can serve members with complex medical needs.

Single Case Agreement

- Total # of Single Case Agreements = 1
 - Residential Treatment Center = 1



Questions?



